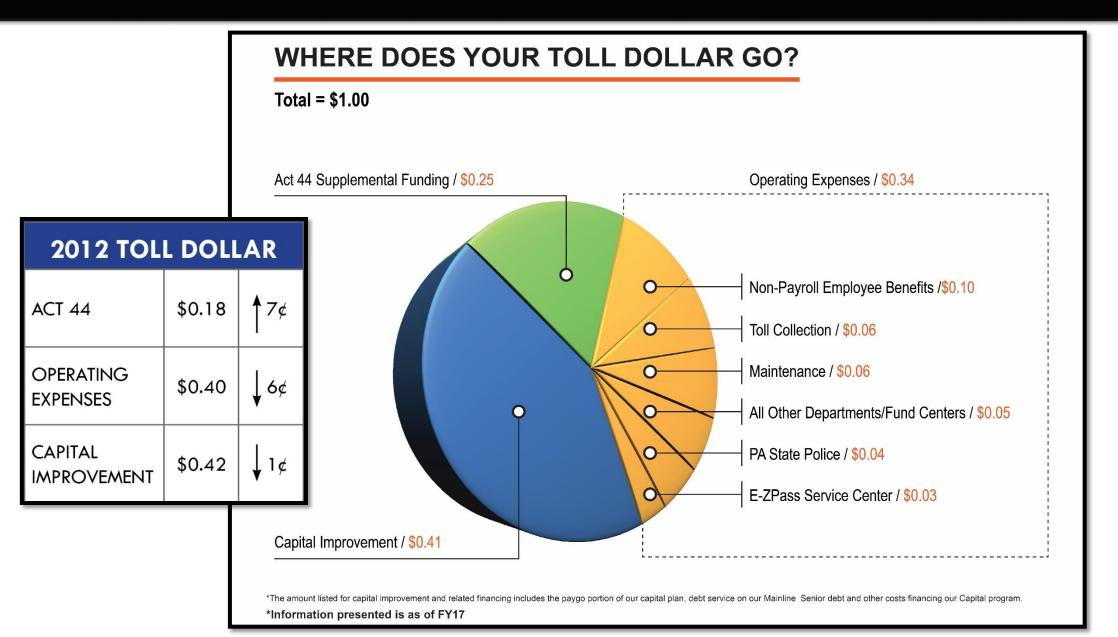
# **PA TURNPIKE COMMISSION**



### **Senate Transportation Hearing**

Sept. 20, 2017

# WHERE DOES YOUR TOLL DOLLAR GO?



# **OFF-TURNPIKE FUNDING**

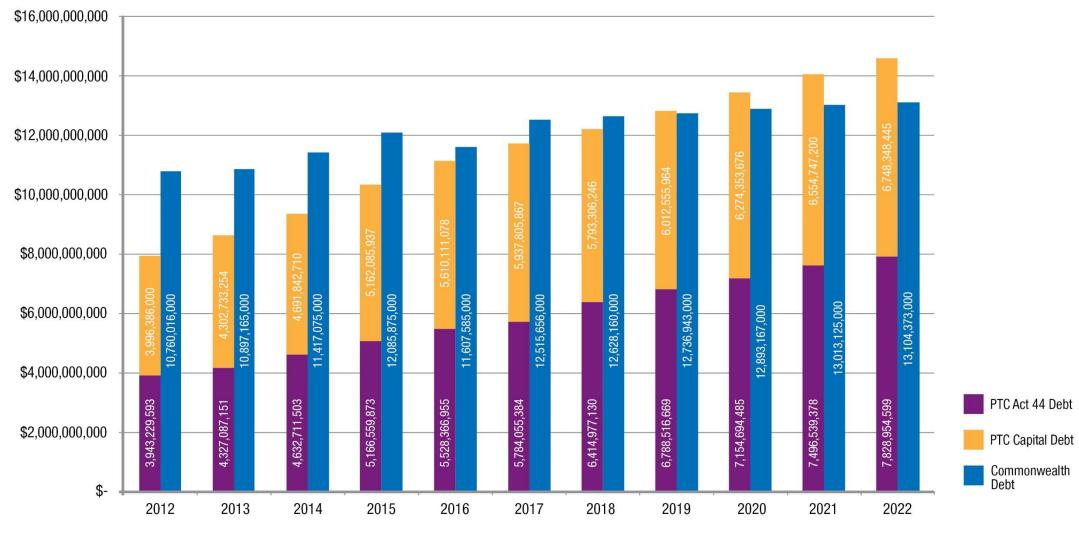
ACT 44 PTC CONTRIBUTIONS \$ in billions				
	2007-2017	2018-2022	2023-2057	TOTAL
HIGHWAY and BRIDGES	\$ 2.250	\$ -	\$ -	\$ 2.250
PUBLIC TRANSIT	\$ 3.400	\$ 2.250	\$ 1.750	\$ 7.400
	\$ 5.650	\$ 2.250	\$ 1.750	\$ 9.650

**CURRENT PROGRAM though FY22** = \$450 million in annual funding contributions

- \$420 million for public transit (capital and operating)
- \$30 million for multi-model transportation

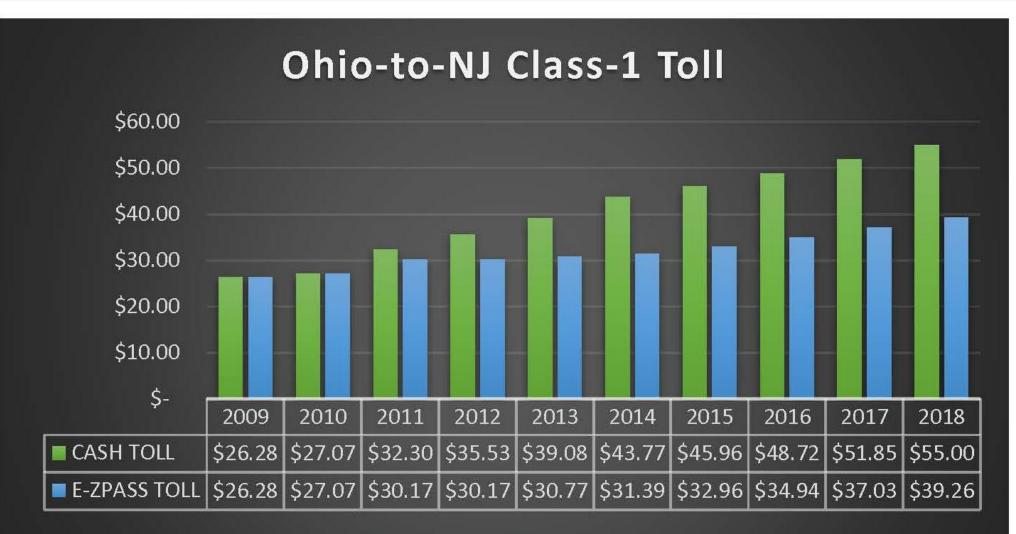


# **PTC VS PA GENERAL OBLIGATION DEBT**



**FISCAL YEAR ENDING** 

# **CROSS-STATE TOLL GROWTH**



CASH TOLL E-ZPASS TOLL



5

# **CRITERIA FOR FINANCIAL STABILITY**

### ACT 44 PLAN

Implement Annual Toll Increases

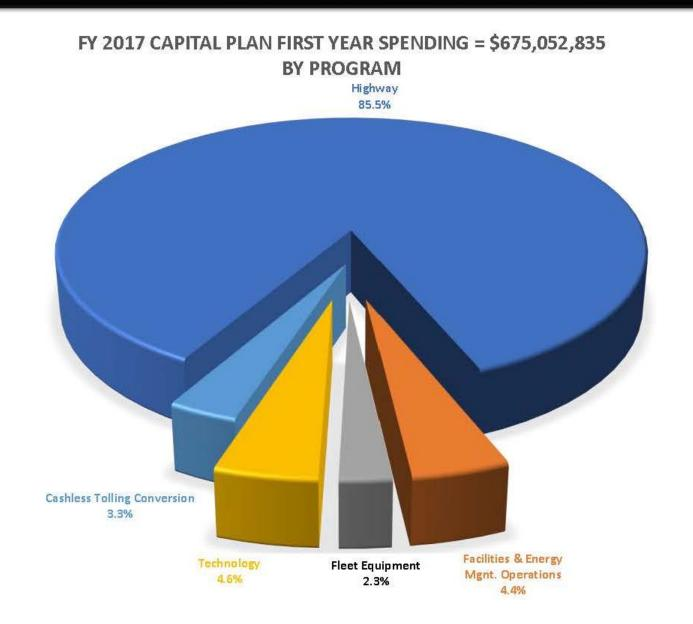
### Sustain Traffic Growth

# Control Operating Costs

Maintain Bond Ratings



# **CAPITAL INVESTMENT**





# **OPERATING BUDGET GROWTH**

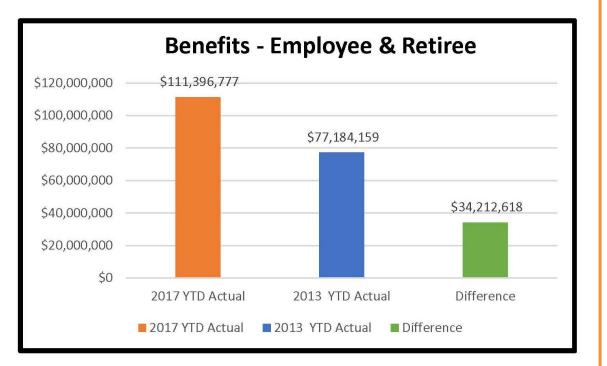
**GROWTH – \$59.6M** (Compound annual growth rate – 4.3%)

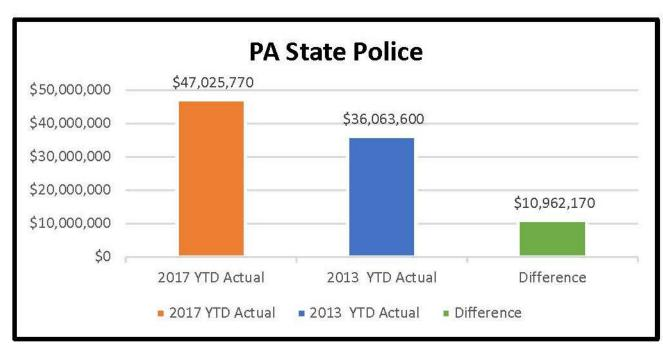


ACTUAL: FY13: \$323,140,068 FY14: \$333,802,204 FY15: \$352,542,043 FY16: \$362,307,709

FY17: \$382,755,803

# **COST DRIVERS**





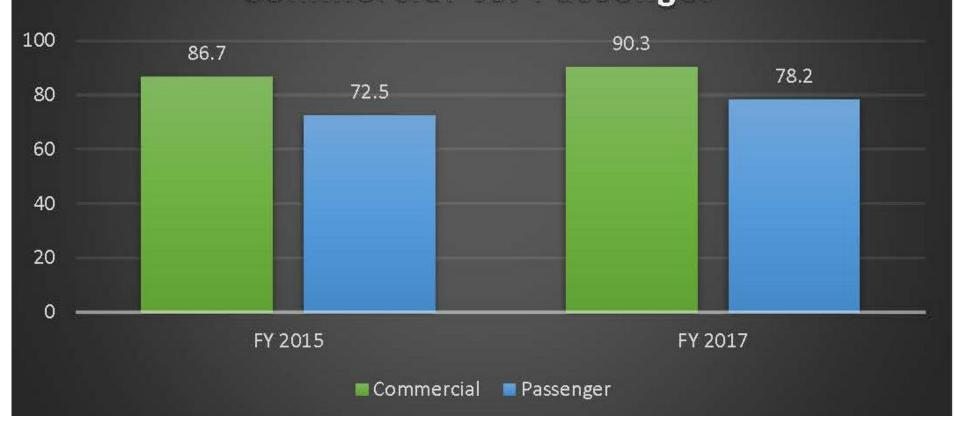
# **DOING MORE WITH LESS**

MEASURE	2000	2017	% CHANGE	
COMPLEMENT	2,376	2,019	- 15%	
LANE MILES	2,149	2,426	+ 13%	
GROSS TOLL REVENUE	\$379.7 million	\$1.1 billion	+ 194%	
TRAFFIC	160.1 million	200.3 million	+ 25%	



# **E-ZPASS PENETRATION**

### E-ZPass Penetration Growth: Commercial vs. Passenger



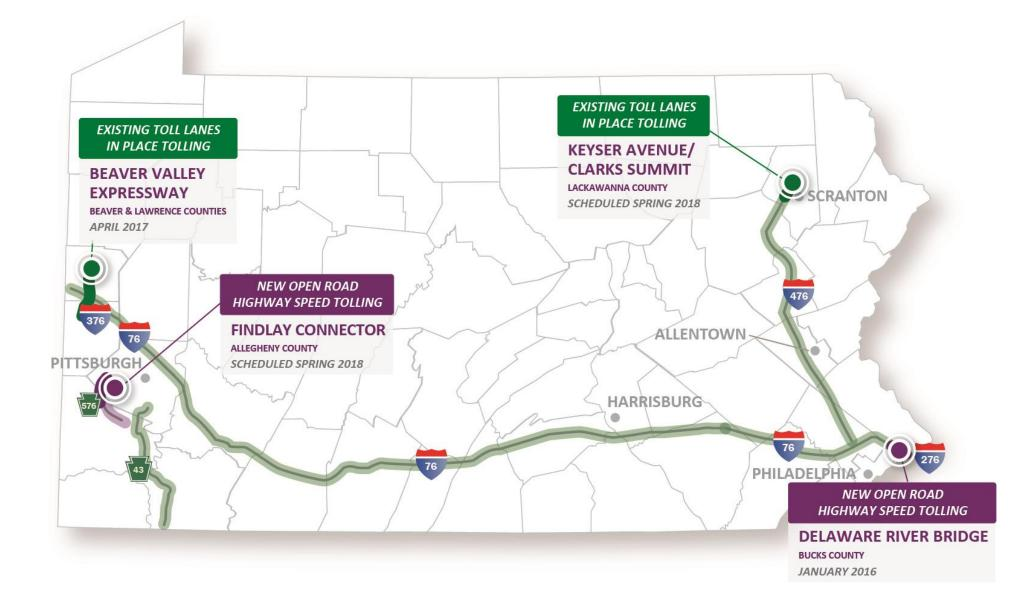


# **MOTORIST ALERT: SUSPENSION**

TURN PIKE MOTOR	IS	T ALERT 📷		
A new state law that takes effect SUMMER 2017 means drivers with unpaid PA toll violations risk suspension of their vehicle registration.				
Starting Aug. 4, 2017, if you have:				
six or more outstanding toll violations	OR	unpaid toll violations totaling \$500 or more		
your vehicle registration WILL BE SUBJECT TO SUSPENSION.				
To check if you have PA Turnpike toll violations, visit PATurnpike.com/violationenforcement. Settle ALL outstanding toll violations now to avoid suspension of your vehicle registration.				


- PennDOT vehicle registration insert
- 12 million being mailed; started July 2017

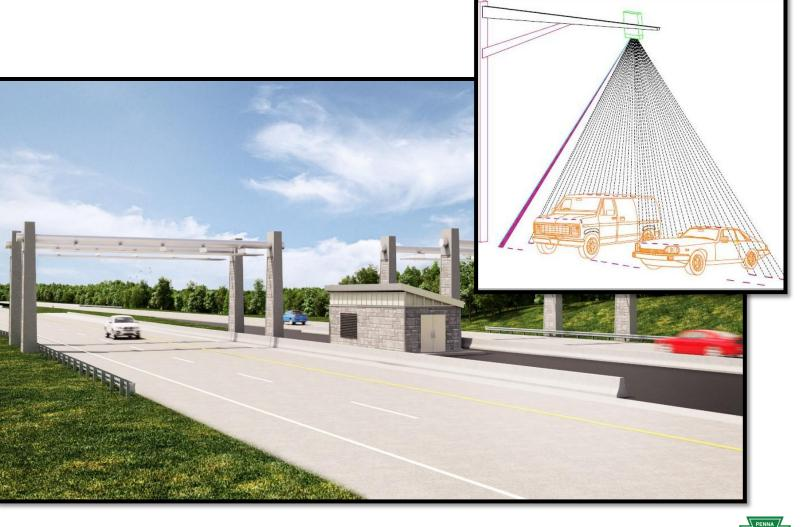
# **CASHLESS TOLLING PILOTS**





# **AUTOMATIC VEHICLE CLASSIFICATION**

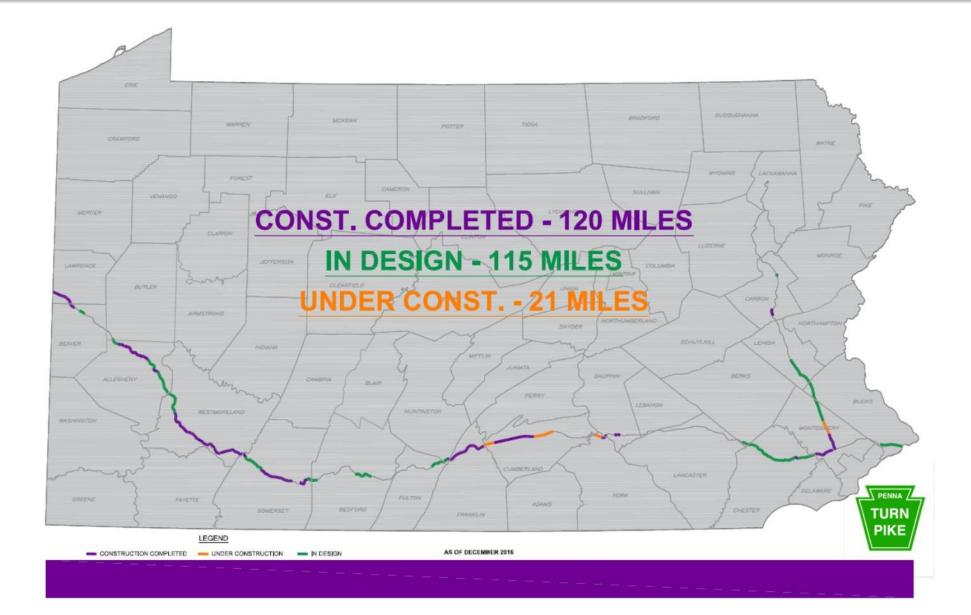




TURN


14

# **RECONSTRUCTION & WIDENING**



# **TOTAL RECONSTRUCTION**

### BEFORE Total Reconstruction & Widening



Original PA Turnpike section (four lanes) in Cumberland County near milepost 210.

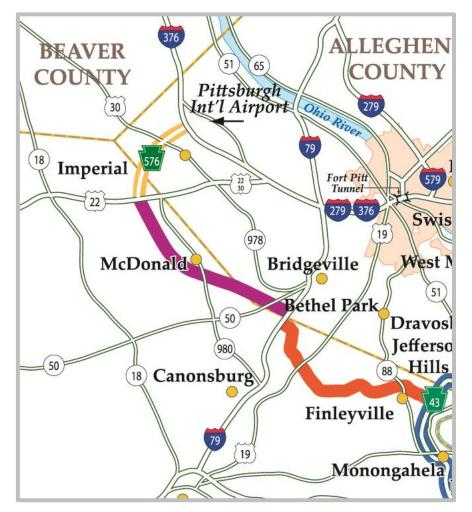
### AFTER Total Reconstruction & Widening



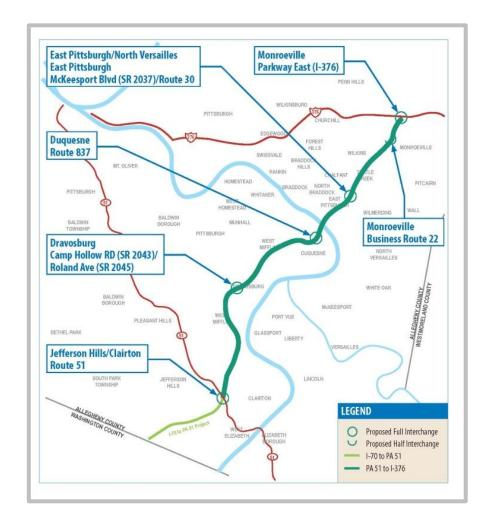
Rebuilt PA Turnpike section (six lanes) in Cumberland County near milepost 215.



# **MON/FAYETTE & SOUTHERN BELTWAY**



SOUTHERN BELTWAY Under Construction



MON/FAYETTE EXPRESSWAY Restarted Environment



# **WORK ZONE SPEED ENFORCEMENT**

### **Ensuring worker & motorist safety:**

- Senate Bill 172 •
- House Bill 1478





PENN/

# **AUTONOMOUS VEHICLE TASKFORCE**





# **SMARTBELT COALITION**

	Partners		
State	Agencies	Research Affiliates	Farthers
Pennsylvania	PENNA TURN PIKE DEPARTMENT OF TRANSPORTATION	Carnegie Mellon University PennState	
Ohio	OHIO DEPARTMENT OF TRANSPORTATION	C THE OHIO STATE UNIVERSITY	Federal Highway Administration
Michigan	CMDOT	MICHIGAN American Center for Mobility	


PENNA

# **BROADBAND FIBER P3**





# **MOBILE CASHLESS TOLLING**



# CALLBOX REMOVAL



23 TURN PIKE

# **ACCELERATED BRIDGE CONSTRUCTION**



# QUESTIONS

### Mark Compton

Chief Executive Officer PA Turnpike Commission <u>mcompton@paturnpike.com</u>

### Craig Shuey

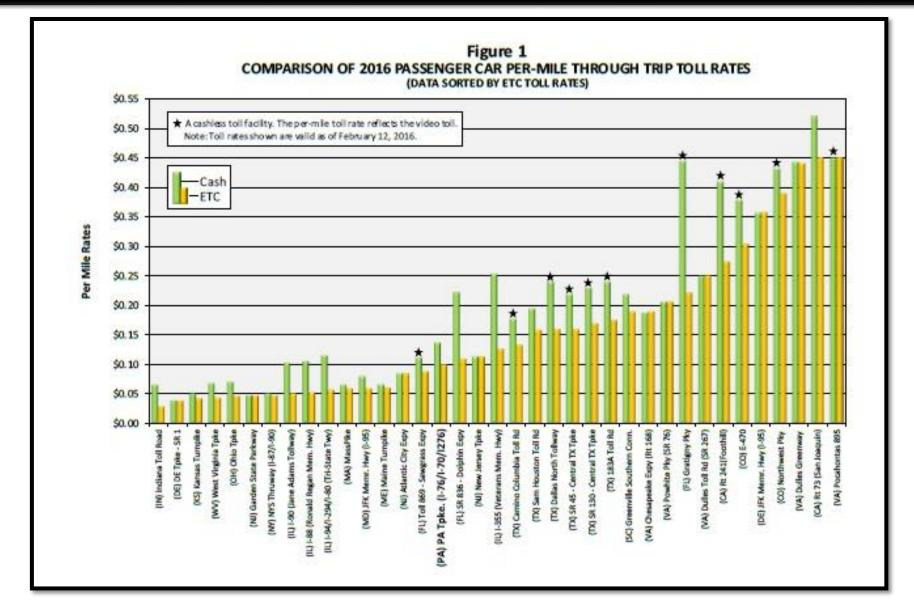
Chief Operating Officer PA Turnpike Commission <u>cshuey@paturnpike.com</u>



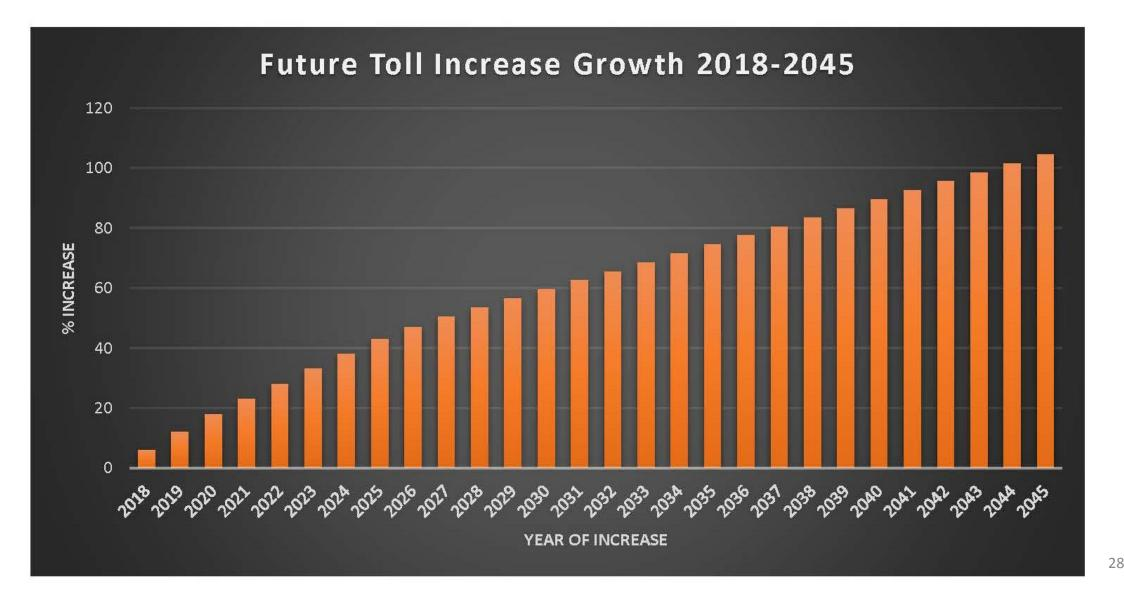
# **ADDITIONAL INFORMATION**



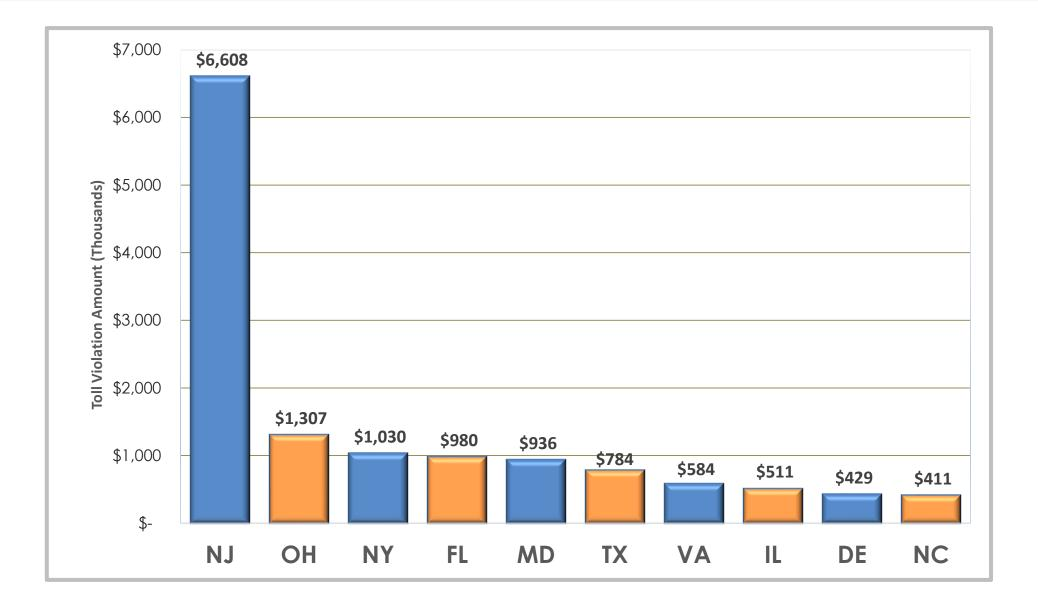
# **TOLL-ROAD COMPARISON**



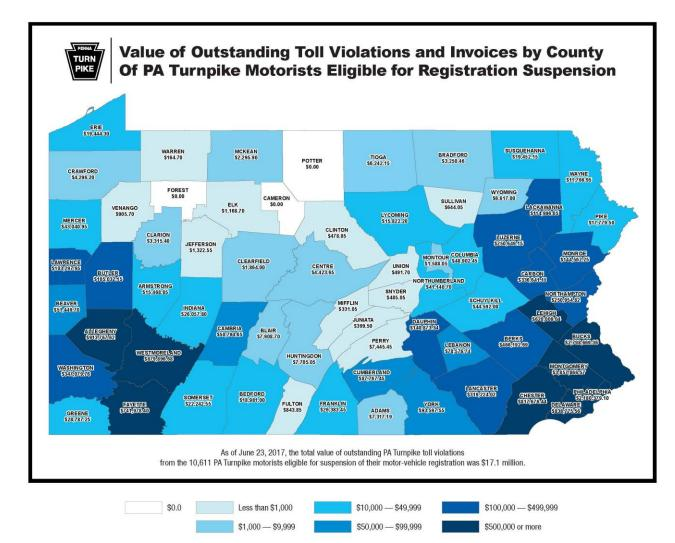
# TOLL INCREASES (COMPOUNDED)



# **TOLL VIOLATIONS BY STATE**



# **TOLL VIOLATIONS BY COUNTY**



#### Number of Toll Violations and Invoices Mailed by County To PA Turnpike Motorists Eligible for Registration Suspension

(Ranked highest to lowest)

Montgomery	60,687	Mercer	940	Crawford	74
Bucks	44,080	Beaver	899	Centre	66
Philadelphia	32,307	Schuylkill	685	Clarion	56
Fayette	17,392	Columbia	669	Bradford	42
Allegheny	15,897	Greene	660	McKean	32
Westmoreland	15,352	Northumberland	535	Elk	26
Chester	13,400	Indiana	517	Jefferson	21
Delaware	12,423	Cambria	509	Montour	19
Lehigh	9,577	Susquehanna	412	Clearfield	18
Washington	8,366	Somerset	367	Fulton	13
Berks	7,289	Franklin	331	Sullivan	12
Carbon	5,405	Pike	283	Venango	8
Lancaster	5,107	Erie	277	Clinton	6
Northampton	3,930	Bedford	250	Juniata	6
Luzerne	3,337	Armstrong	239	Mifflin	6
Dauphin	2,106	Lycoming	214	Snyder	6
Monroe	2,066	Tioga	147	Union	6
Lawrence	1,994	Wayne	145	Warren	6
Lackawanna	1,771	Adams	140	Cameron	
York	1,513	Perry	129	Forest	
Butler	1,507	Blair	125	Potter	
Cumberland	1,386	Huntingdon	120		
Lebanon	1,126	Wyoming	107		

As of June 23, 2017, the 10,611 PA Turnpike motorists eligible for suspension of their motor-vehicle registration received a total of 280,855 violation notices and invoices

#### Top Ten PA Turnpike Interchanges with Highest Percentages of Violations

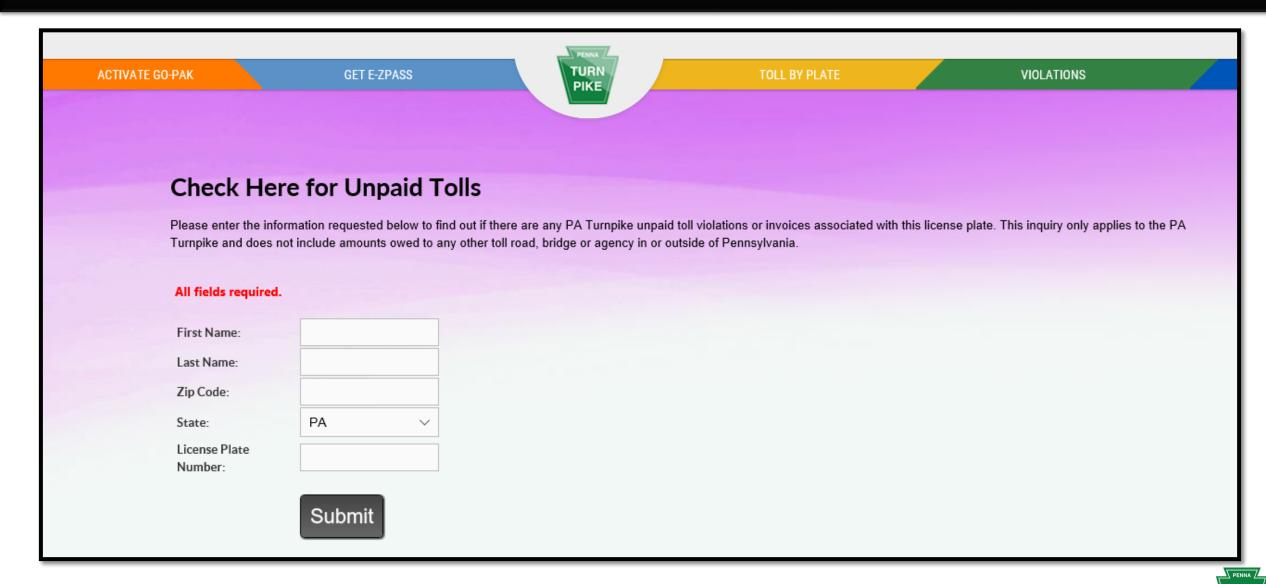
	INTERCHANGE NAME	PERCENTAGE	INTERCHANGE NAME	PERCENTAGE
1.	Neshaminy Falls (Bucks County)	11.1%	6. Fort Washington (Montgomery County)	4.0%
2.	Mid-County (Montgomery County)	9.9%	7. State Route 29 (Chester County)	3.9%
3.	Bensalem (Bucks County)	5.7%	8. Lansdale (Montgomery County)	3.5%
4.	Valley Forge (Montgomery County)	5.5%	9. Lehigh Valley (Lehigh County)	3.2%
5.	Willow Grove (Montgomery County)	4.7%	10. Gateway (Lawrence County)	2.8%

TL PI

30

PENN/

# **VIOLATIONS LOOK UP**



31